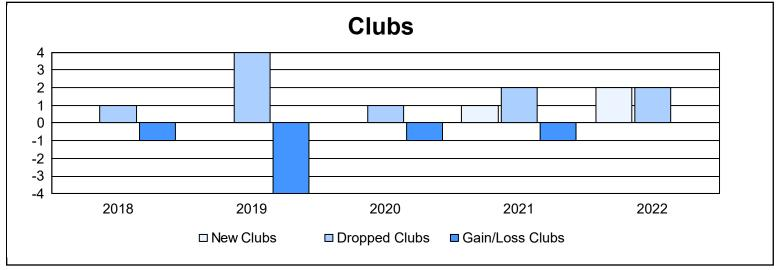
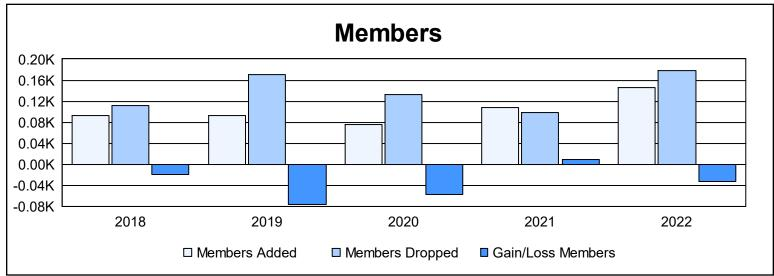
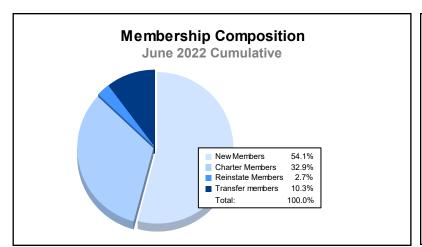
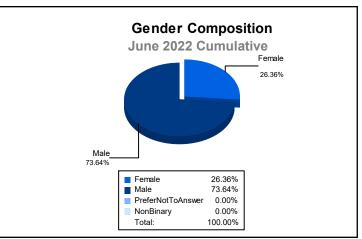
District 103IE As of June 2022 Cumulative

Year	New Clubs	Dropped Clubs	Gain/ Loss Clubs	New Members	Charter Members	Reinstate Members	Transfer Members	Total Member Added	Total Members Dropped	Gain/ Loss Members
2017-2018	0	1	-1	72	0	8	13	93	112	-19
2018-2019	0	4	-4	62	1	9	21	93	170	-77
2019-2020	0	1	-1	63	1	2	10	76	133	-57
2020-2021	1	2	-1	74	29	2	3	108	99	9
2021-2022	2	2	0	79	48	4	15	146	178	-32
Average	1	2	-1	70	16	5	12	103	138	-35









MBR0065 Page 2 of 2 3/8/2023 9:26:52AM